

MPSTM Extended Range Low Power Methane Gas Sensor

OVERVIEW

NevadaNano's MPS Extended Range Low Power Methane Gas Sensor is designed and optimized for open-air detection of methane and natural gas plumes over a full range of concentrations, from 50 to 1,000,000 ppm. In field testing, the sensor has detected methane emitted at a rate of 2 standard cubic feet per hour (SCFH) at distances up to 10 meters with nominal false positive readings over weeks of outdoor operation.

The smart sensor is intrinsically safe, robust, and extremely poison-resistant. It has built-in environmental compensation and performs constant self-testing for fail-safe operation. Sensor readings are output on a standard digital bus—no added electronics are required. With no field calibration required, the MPS Extended Range Low Power Methane Gas Sensor delivers industry-leading performance and a low cost of ownership.

Note: the MPS Extended Range Low Power Methane Gas Sensor is not suited for safety applications or for detection of gradually accumulating concentrations (e.g. slow leaks into confined, poorly ventilated spaces).

To achieve the sensor's notable combination of high sensitivity with near-zero false positives, proper mechanical integration is required. Refer to the guidelines provided in the MPS Extended Range Methane Gas Sensor User Manual, Section 4 "Electromechanical Integration."

PERFORMANCE

Range*	50 - 1,000,000 ppm
Resolution	1 ppm
Calibration	Factory calibrated
Accuracy (Typical, at 20C, 50 %RH)	± 10% error (> 300 ppm)

^{*}Onboard sensor algorithms utilize a smart, variable lower detection limit, updated every sensor cycle, based on "live" sensor conditions.

ENVIRONMENTAL OPERATING RANGE

Temperature	−40 to 75 °C	
Humidity	0 to 100 %RH	
Pressure	80 to 120 kPa	





FEATURES

- Built-in environmental compensation
- Inherently poison-resistant
- No calibration required
- Supports 15+ year lifetimes
- Very low power 15 mW average
- Intrinsically safe (IS) certified
- Built-in self-test for fail-safe operation

OPERATING PRINCIPLE

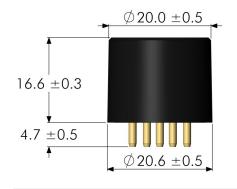
The Molecular Property Spectrometer (MPS) is a micro-machined membrane with an embedded Joule heater and resistance thermometer. This MEMS transducer is mounted on a PCB and packaged inside a rugged enclosure open to ambient air. Presence of methane causes changes in the thermodynamic properties of the air/gas mixture that are measured by the transducer. Sensor data are processed by patented algorithms to report accurate concentrations.

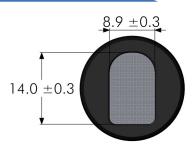
SM-DS-0011-04



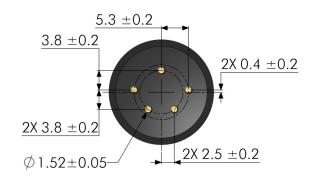
MPSTM Extended Range Low Power Methane Gas Sensor

MECHANICAL





Dimensions in mm



Dimensions 16.6 mm (H) x 20.0 mm (D)

Mass 8.0 ± 0.5 grams

Body material Ultem PEI

ELECTRICAL

Operating voltage $3.3 - 5.0 \pm 5\%$ VDC

Current consumption

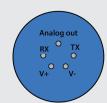
Average

Operating Range

4.5 mA

4.0-21.0 mA

5-pin Digital Input/Output



Communication: UART

Logic signaling standard: 3.3 V

Baud rate: 38,400. 8 data, 1 stop bits. No parity

RX Data Input: Do not exceed 3.6 V

Input High Voltage (V_{IH}) = 2.0 V minimum Input Low Voltage (V_{IL}) = 0.85 V maximum

TX Data Output : Source / Sink 4 mA maximum Output High Voltage (V_{OH}) = 2.45 V minimum Output Low Voltage (V_{OL}) = 0.45 V maximum

Analog out (not currently available)

SELF-DIAGNOSTICS

The MPS Extended Range Low Power Methane Gas Sensor automatically performs dozens of built-in tests every 4 seconds to ensure fail-safe operation. The MPS alerts the user of any sensor failure or status alert. For additional information on how to interpret and handle detected faults, refer to the MPS Extended Range Methane Gas Sensor User Manual at:

www.nevadanano.com/downloads

SM-DS-0011-04



MPS[™] Extended Range Low Power Methane Gas Sensor

CERTIFICATION

Certification Body	IECEX	ATEX UKEX NB 2809 AB 1725	c FN APPRO	N US DVED
Test Standard	IEC 60079-0:2017 IEC 60079-11:2011	EN 60079-0:2018 EN 60079-11:2012	FM 3600:2018 FM 3610:2018 ANSI/UL 913:2019	CSA 22.2 60079-0:2019 CSA 22.2 60079-11:2014
Protection Categories	Ex ia IIC Ga Ex ia IIIC Da Ta = -40°C to 75°C	(E) 1 G Ex ia C Ga (Ex) 1 D Ex ia IC Da Ta = -40°C to 75°C	Class I, Division 1, Group A,B,C,D Class II and III, Division 1, Group E,F,G Class I, Zone 0 AEx ia IIC Ga Zone 20 AEx ia IIIC Da	Class I, Division 1, Group A,B,C,D Class II and III, Division 1, Group E,F,G Class I, Zone 0 Ex ia IIC Ga Zone 20 Ex ia IIIC Da
Certificate	IECEx FMG 19.0028U	FM19ATEX0184U FM21UKEX0159U	FM19US0145U	FM19CA0077U

For additional information on certifications, refer to the MPS Hazardous Locations User Guide here: www.nevadanano.com/downloads

Certificates of Compliance	Specification	Test Lab/Certification Body	Certificate/Report Number
Certificate of Registration of Quality Management System	ISO 9001:2015	National Standards Authority of Ireland (NSAI)	19.8213
IECEx Quality Assessment Report	IEC 80079-34:2018	FM Approvals LLC	GB/FME/QAR19.0020/00
ATEX Quality Assurance Notification	2014/34/EU	FM Approvals LLC	FM19ATEXQ0200
UK Quality Assurance Notification	UKSI 2016:1107 (as amended)	FM Approvals LLC	FM21UKQAN0168
RoHS (2 & 3) Compliant	2011/65/EU & 2015/863	Underwriters Laboratories	CETR-NNT01.1
China RoHS Compliant	SJT/T 11363 & 11364	Underwriters Laboratories	CETR-NNT01.1
REACH Compliant	EC 1907/2006 (33 & 67)	Underwriters Laboratories	CETR-NNT01.1

The certificates of compliance are available at www.nevadanano.com/downloads



MPS[™] Extended Range Low Power Methane Gas Sensor

ADDITIONAL TEST STANDARDS

Test	Specification	Summary of Test Conditions	
Low Temperature Operating	IEC 60068-2-1	500 Hours @ −50°C	
High Temperature Operating	IEC 60068-2-2	1000 Hours @ 85°C	
Vibration	IEC 60068-2-6	31Hz – 150 Hz (2G acceleration), 1 hour per axis, 3 axes	
Shock	IEC 60068-2-27	50G peak/11ms half sine pulse, 3 axes (positive and negative pulses)	
Drop	IEC 60068-2-31	1-meter drop onto concrete	
Damp heat - steady state	IEC 60068-2-78	500 hours @ 40°C/93% RH	
Temperature cycling	JESD22-A104E	From -40°C to 85°C for 200 cycles	
Sand/Dust	MIL-STD-810G	Sand: 150-850 µm SiO₂ particle size, 23 m/s nom. velocity, 1.5 hrs @ 70°C per	
	Method 510.5	axis, 3 axes	
		Dust: Red China Clay, 1.5 m/s nom. velocity, 6 hrs @ 20°C and 6 hrs @ 70°C	
Poisoning	NevadaNano	1,200 ppm-hours H₂S (50 ppm for 24 hours)	
		10,400 ppm-hours siloxanes (Decamethylcyclopentasiloxane)	
		(100 ppm for 4 hours, then 1,000 ppm for 10 hours)	
		0.25 ppm-hours NO ₂ (3 ppm for 5 minutes)	
		0.83 ppm-hours HCN (10 ppm for 5 minutes)	
		0.75 ppm-hours SO ₂ (9 ppm for 5 minutes)	
		0.17 ppm-hours Cl ₂ (2 ppm for 5 minutes)	
		4.17 ppm-hours NH ₃ (50 ppm for 5 minutes)	
Electrostatic Discharge	JEDEC JS001-2017	Human Body Model, passed at 2 kV	
EMC: Radiated Emissions	EN 55011	30 MHz to 1 GHz	
EMC: RF Electromagnetic Field	IEC/EN 61000-4-3	80 MHz to 6 GHz at 10 V/m	
Immunity			
EMC: Magnetic Immunity	IEC/EN 61000-4-8	30 A/m, 3 axes, 50 Hz and 60 Hz	

The table above provides a summary of standardized tests and test conditions to which the MPS Extended Range Low Power Methane Gas Sensor has been subjected. The sensor has passed all of these tests by demonstrating normal gas detection performance both before and after each test.



MPS[™] Extended Range Low Power Methane Gas Sensor

PART NUMBER ORDERING GUIDE

Please refer to the following table below when ordering the MPS Extended Range Low Power Methane Gas Sensor. When ordering a MPS S4 Evaluation Kit, please specify the MPS part number to be evaluated.





Manufacturer Part Number	Description
MPSM10-S40501-E0	MPS Extended Range Low Power Methane Gas Sensor, S4, 5-Pin, UART, EX



Manufacturer Part Number	Description
MPS999-S40000-99	MPS S4 Evaluation Kit



Nevada Nanotech Systems Inc. 1395 Greg Street, Suite 102 Sparks, Nevada 89431 United States

> Tel: +1 775 972 8943 Fax: +1 775 972 8078 info@nevadanano.com www.nevadanano.com

SPECIFICATIONS ARE SUBJECT TO CHANGE WITHOUT NOTICE.

SM-DS-0011-04